

LPT100-M Series

130 Watts

Data Sheet

Total Power: 130 Watts **Input Voltage:** 90 - 264 Vac **# of Outputs:** Triple

SPECIAL FEATURES

- Medical and ITE safeties
- Active power factor correction
- 2" x 4" footprint
- Less than 1U high
- EN61000-3-2 compliant
- Remote sense
- Power fail
- Adjustable main output
- Built-in Class B EMI filter
- Overvoltage protection
- Overload protection
- Thermal overload protection
- LPX100 enclosure kit available
- RoHS compliant

SAFETY

CE

TUV	62368, 60601-1
UL	62368, 60601-1
CSA	62368, 60601-1
NEMKO	62368, 60601-1
AUSTEL	62368, 60601-1
СВ	Certificate & report

Mark (LVD)

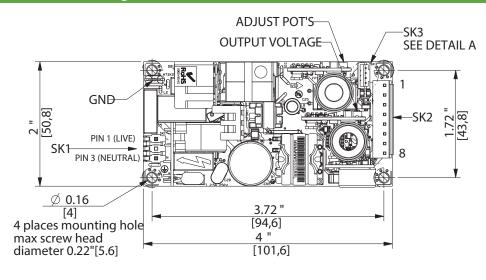


Electrical Specifications			
Input			
Input range	90 - 264 Vac; 127 - 300 Vdc		
Frequency	47 - 63 Hz		
Inrush current	50 A max., cold start @ 25 °C		
Efficiency	82% typical at full load		
EMI/RFI	FCC Class B conducted; CISPR22 Class B conducted; EN55022 Class B conducted; VDE0878PT3 Class B conducted		
Safety ground leakage current	275 μA @ 50/60 Hz, 264 Vac input		
Output			
Maximum power	130 W with 200 LFM forced air		
Adjustment range	All outputs adjustable: -20%, +10%, except for +24V output on LPT104-M which will be -10%, +20% and 3.3 V output on the LPT101-M +10%, -15%		
Hold-up time	10 ms @ 130 W load, 120 Vac input		
Overload protection	Short circuit protection on all outputs. Case overload protected @ 110 - 160% above rating for V1 & V2, 150 - 250% for V3		
Overvoltage protection	15 - 35% above nominal output		
Logical Control			
Power failure	Active LowTTL logic signal goes high 100 - 500 msec after main output; it goes low at least 6 msec before loss of regulation		
Remote sense	Compensates for 0.5 V lead drop min. Will operate without remote sense connected. Reverse connection protected.		

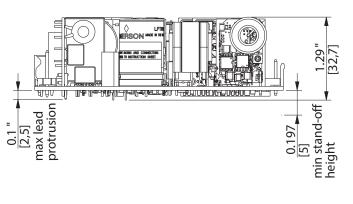


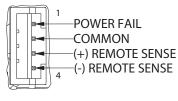
Environmental Specifications			
Operating temperature	0 °C to 50 °C ambient derate each output as 2.5% per degree from 50 °C to 70 °C20 °C start up		
Storage temperature	-40 °C to +85 °C		
Electromagnetic susceptibility:	Designed to meet EN61000-4; -2, -3, -4, -5, -6, -8, -11 Level 3		
Humidity	Operating; non-condensing 10% to 90% RH, non-operating, non-condensing 10% - 95%		
Vibration	IEC68-2-6 to the levels of IEC721-3-2		
MTBF calculated	583,000 hours at full load and 25 °C ambient conditions. 230 Vac input, Bellcore		

Mechanical Drawing



to the the





SK3 DETAIL A

Ordering Information						
Model Number	Output Voltage	Minimum Load	Maximum Load with 30CFM Forced Air	Peak Load	Regulation ²	Ripple P/P (PARD) ³
	+3.3 V	0 A	18 A	20 A	±2%	50 mV
LPT101-M	+5 V	0 A	9 A	10 A	±5%	50 mV
	+12 V	0 A	2.3 A	2.3 A	±5%	120 mV
	+5 V	0 A	18 A	20 A	±2%	50 mV
LPT102-M	+12 V	0 A	9 A	10 A	±5%	120 mV
	-12 V	0 A	2 A	2 A	±5%	120 mV
	+5 V	0 A	18 A	20 A	±2%	50 mV
LPT103-M	+15 V	0 A	7.2 A	8 A	±5%	150 mV
	-15 V	0 A	1.5 A	2 A	±5%	150 mV
	+5 V	0 A	18 A	20 A	±2%	50 mV
LPT104-M	+24 V	0 A	3 A	3.5 A	±7%	240 mV
	+12 V	0 A	2.3 A	2.3 A	±5%	120 mV

- 1. Peak current lasting < 15 seconds with a maximum 10% duty cycle.
- 2. At 25 °C including initial tolerance, line voltage, load currents and output voltages adjusted to factory settings.
- 3. Peak-to-peak with 20 mHz bandwidth and 10 μ F (tantalum capacitor) in parallel with a 0.1 μ F capacitor at rated line voltage and load ranges.
- 4. This product is a Component Power Supply and is only for inclusion by professional installers within other equipment and must not be operated as a standalone product. EMC compliance to appropriate standards must be verified at the system level. This product is for sale to OEMs and System Integrators, including through Distribution Channels. It is not intended for sale to End Users.

Pin Assignments				
Connector	LPT100-M			
SK1	PIN 1	Live		
	PIN 3	Neutral		
SK2	PIN 1	V1out		
	PIN 2	V1out		
	PIN 3	GND		
	PIN 4	GND		
	PIN 5	GND		
	PIN 6	GND		
	PIN 7	V2out		
	PIN 8	V3out		
SK3	PIN 1	Power Fail		
	PIN 2	GND		
	PIN 3	+ Remote Sense		
	PIN 4	- Remote Sense		

In the In

Mating Connectors			
AC Input (SK1)	Molex 09-50-3031 PINS: 08-52-0072		
AC Ground	Molex 01-90020001		
DC Output (SK2)	JST VHR-8N PINS: SVH-21T-P1.1		
Remote Sense (SK3)	JST PHR-4; PINS: SPH-002T-PO.5S OR LANDWIN 2001S0400; PINS: 2005T		
Artesyn Embedded Power Connector Kit #70-841-026, includes all of			

Notes:

- 1. Specifications subject to change without notice.
- 2. All dimensions in inches (mm), tolerance is $\pm .02$ ".
- 3. All mounting holes should be grounded for EMI purpose
- 4. Mounting M1 is safety ground connection
- 5. This power supply requires mounting on metal standoffs 0.20" (5 m) in height.
- 6. For DC input an external DC safety rated fuse must be used.
- 7. Warranty: 2 year
- 8. Weight: 0.44 lb. / 0.20 kg

WORLDWIDE OFFICES

Americas

2900 South Diablo Way Suite B100 Tempe, AZ 85282, USA +1 888 412 7832

Europe (UK)

Ground Floor Offices, Barberry House 4 Harbour Buildings, Waterfront West Brierley Hill, West Midlands DY5 1LN, UK +44 (0) 1384 842 211

Asia (HK)

14/F, Lu Plaza 2 Wing Yip Street Kwun Tong, Kowloon Hong Kong +852 2176 3333



www.artesyn.com

For more information: www.artesyn.com
For support: productsupport.ep@artesyn.com